Analysis of Student Feedback Form for Infrastructure (2020- 2021)

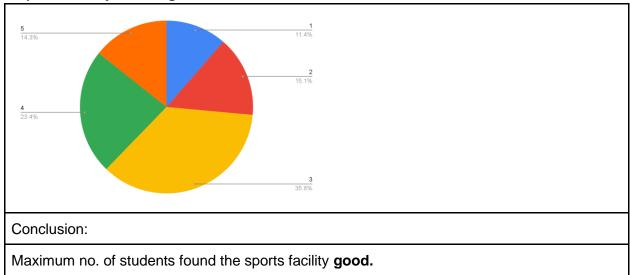
The Feedback Data Analysis Committee analyzed a total of around 1062 Feedback Forms submitted by the students of various courses of Ramanujan College, University of Delhi. This document reports the committee's information obtained from the forms.

Description of ratings are as follows (for question 1 to 6) :-

- 1 Below average
- 2 Average
- 3 Good
- 4 Very good
- 5 Excellent

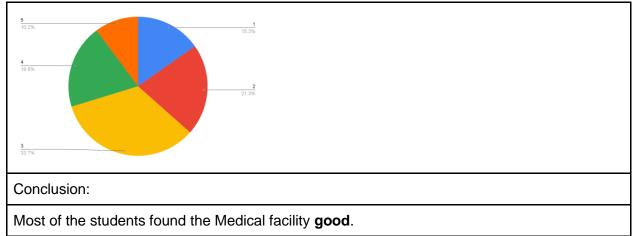
Questions 7 to 17 are related to the other basic facilities. Description of ratings are as follows (for Questions 7 to 17) :-

- 1 Strongly Disagree
- 2 Disagree
- 3 Satisfactory
- 4 Agree
- 5 Strongly Agree

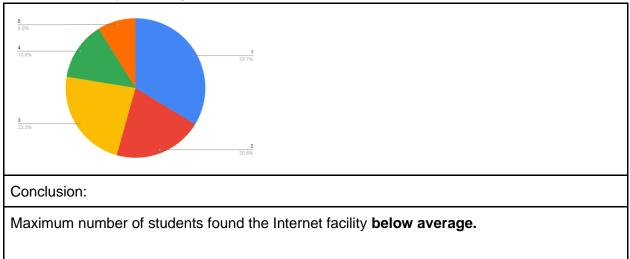


1.Sports facility in college.

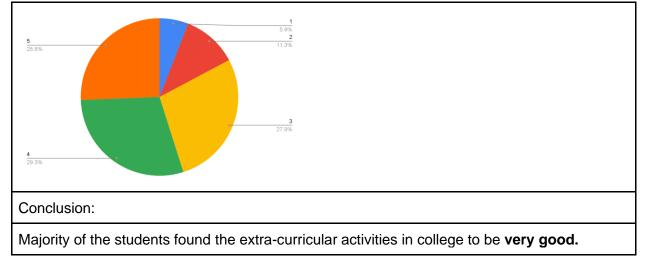
2. Medical facility in college.




3. Internet facility in college.




4. Extra-curricular activities in college.

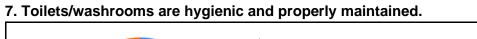


5. Canteen facility in college.



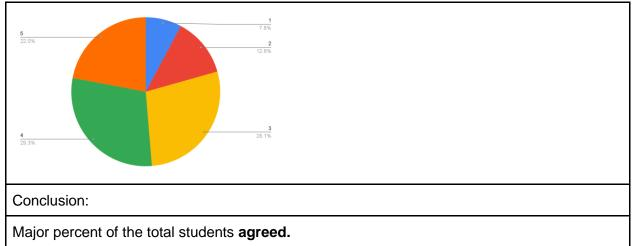


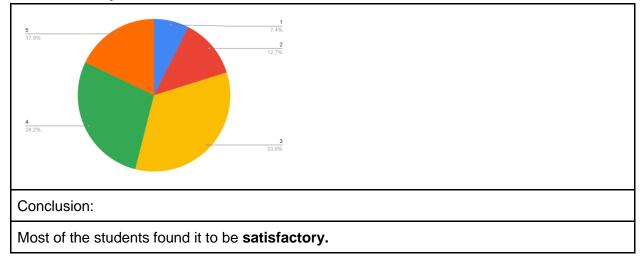
6. Security and proctorial services in college.





8. Availability of clean drinking water in college.






9. Grievances/problems are redressed/resolved well in time.

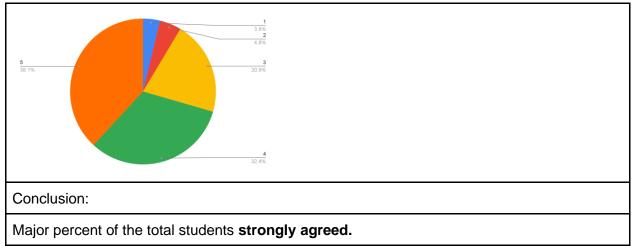
10. The functioning of the Placement Cell is satisfactory.



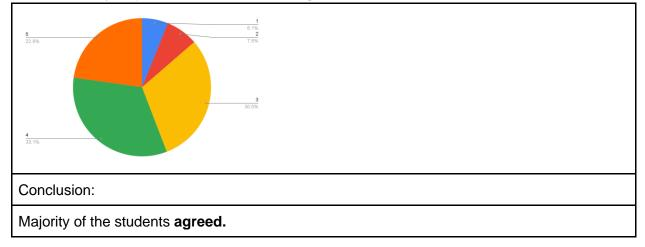



11. The building/classrooms are accessible to differently-abled persons.

12. Classrooms are clean and well maintained.



13. Availability of prescribed books/reading materials.





14. Availability of reading room and common room in college building.

15. Library staff are cooperative and helpful.

